

### LIFE CYCLE ASSESSMENT FACT SHEET

### **VW Transporter**

California 6.1 2.0 TDI diesel 4X4 automatic

# Vehicle Specifications

Green NCAP Publication Date

Fuel Diesel B7

2,599 kg

System Power/Torque 146 kW/450 Nm

Emissions Class Euro 6d-Temp

Declared Battery Capacity

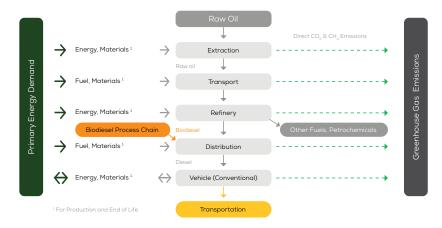
Declared Electric Energy Consumption (WLTP)

Average | Best | Worst
Measured Electric Energy Consumption (Green NCAP Tests)

Declared Fuel Consumption (WLTP)

Average | Best | Worst Measured Fuel Consumption (Green NCAP Tests) 9.2 | 7.1 | 10.9 |/100 km

# **Process Chain - Diesel Powertrain**



## **Default Assessment Parameters**

Country | Electricity Mix EU Average

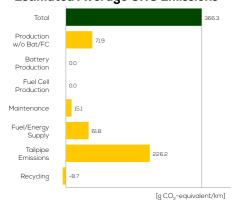
Vehicle | Battery Lifetime

Annual Kilometers

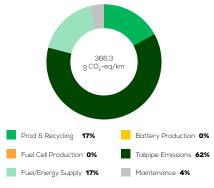
Slow | Quick Charging

#### Greenhouse Gas (GHG) Emissions

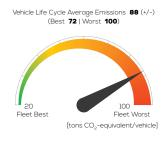
#### **Estimated Average GHG Emissions**



# **GHG Emission Contributions**

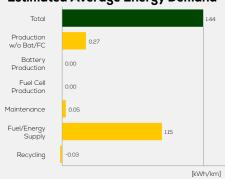


#### **Total GHG Emissions**

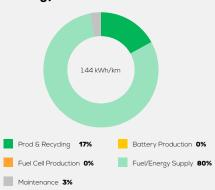


# **Primary Energy Demand**

#### **Estimated Average Energy Demand**



#### **Energy Demand Contributions**



#### **Energy Source**

